

Portfolio Managers' Views

04 September 2023FUND MANAGEMENT DEPARTMENT

•

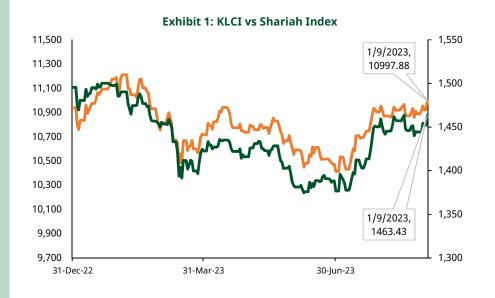
1.0 MALAYSIA & REGIONAL

The Week in Review (28 August - 01 September 2023) & Our Managers' Views

- We remain selectively invested in the banks based on high dividend yields and potential net interest margin (NIM) improvement: In the latest quarterly results, banks' NIM compressed due to the higher cost of funds caused by deposit competition. Banks are seeing ease of deposit competition and sustainable demand for loans in 2H'23. Thus, the worst is over for the banks, a higher net interest income and potential write-back of loan loss provisions will likely drive banks' earnings.
- We are selectively invested in consumer stocks for potentially higher Q4'23 earnings: Consumer stocks are still experiencing headwinds from high raw material costs and consumer downtrading caused by weak market sentiments. However, we favour companies with pricing power that have products targeted for mass market consumers as they will potentially benefit from the pent-up festive demand in Q4'23, i.e. Padini, Tomei and brewers.
- Tech earnings bottomed, reiterate positive view on tech: Inari and Malaysian Pacific Industries reported better earnings sequentially as a result of better utilisation rates. Although conditions are not as good as its peak, tech companies are taking a cautiously optimistic stance on future prospects and signalled that the worst of the downcycle has likely passed. This reinforces our view of a tech recovery in the 2H23. We reiterate our positive view on the tech sector.
- **Properties rally on potential newsflow for Johor-SG Special Economic Zone:** Week-to-date, the property sector has rallied 5.6%. The sector had historically been plagued by an oversupply of capacity and an unfavorable macroeconomic environment due to high interest rates. We believe the renewed interest in the sector is due to speculation around developments regarding the Johor-SG Special Economic Zone. We are not invested in the sector as there has yet to been any solid plans related to this.
- **Valuations:** FBMKLCI is now trading at very attractive levels. Its 2023 price-earnings ratio ("PER") of 14.6x is nearly at the bottom end of its 12-year range. Similarly, the price-to-book ratio is at 1.3x, which was last seen only during the market's low during the COVID crisis in Mar-20. Dividend yield of 4.2% is in line with the 10-year high of 4.2%, last seen in Q1 of 2021. Hence, we are positive on Malaysia and our portfolios are also seeking situational opportunities in restructuring plays.

2.0 MALAYSIA MARKET REVIEW

Property sector rallied led by IOI Property & Sime Darby Property



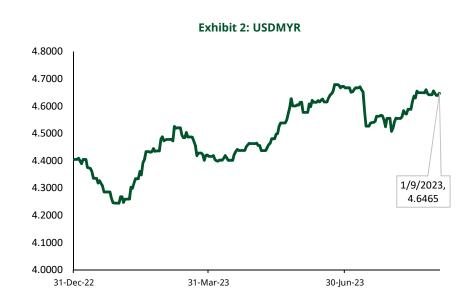
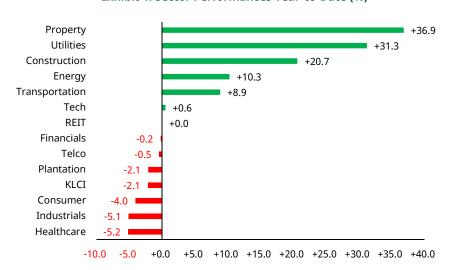


Exhibit 3: Sector Performances Week-to-Date (%)



Exhibit 4: Sector Performances Year-to-Date (%)



2.1 MALAYSIA VALUATIONS

Valuations Remain at Historical Bottoms - BUY Territory

Exhibit 5: MY's Premium/Discount (%) to ASEAN & Asia (on Current PER, %)



Exhibit 6: KLCI's Price-Earnings Ratio (PER, x)

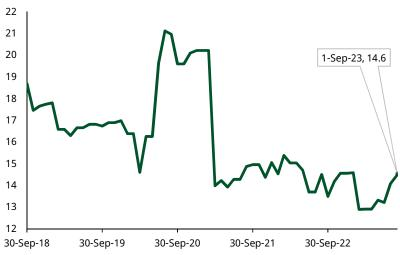


Exhibit 7: KLCI's Price-to-Book Ratio (PBR, x)

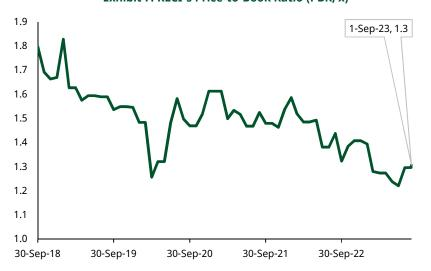
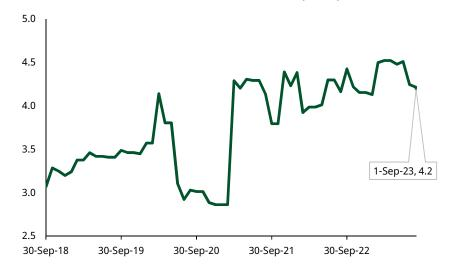


Exhibit 8: KLCI's Dividend Yield (DY, %)



Source: Bloomberg, based on consensus estimates

3.0 REGIONAL MARKETS REVIEW

+2.5

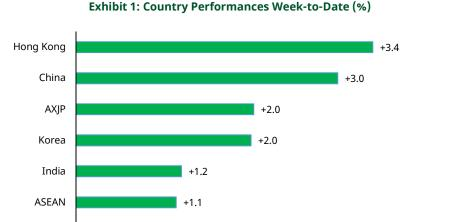
+2.0

+3.0

+3.5

+4.0

China/HK rallied led by Consumer Disretionary stocks, i.e. Alibaba & BYD

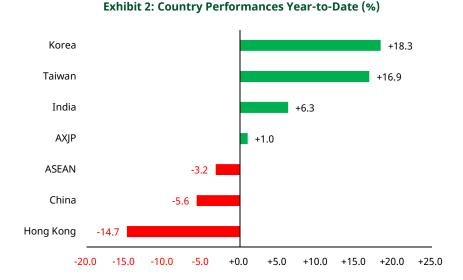


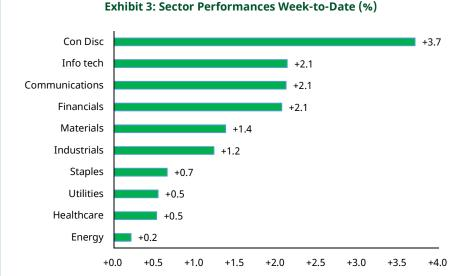
+0.7

+1.0

+1.5

+0.5





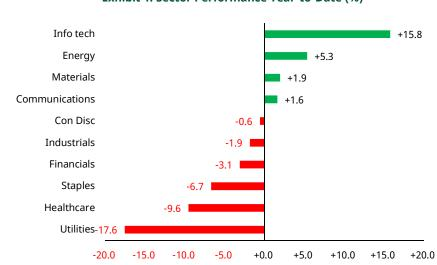


Exhibit 4: Sector Performance Year-to-Date (%)

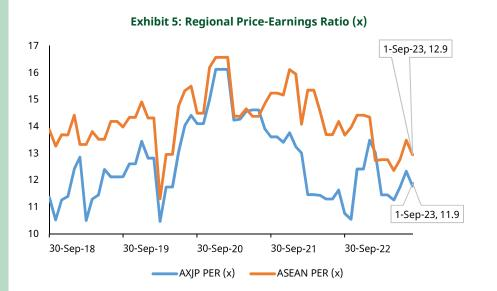
Source: Bloomberg

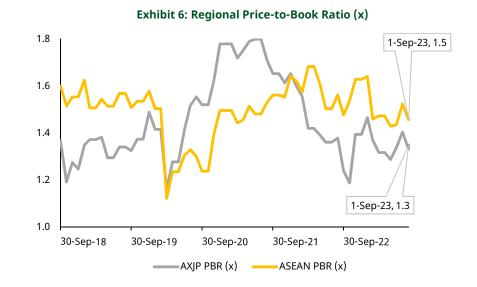
Taiwan

+0.0

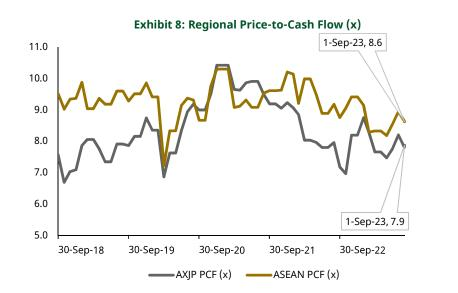
3.1 REGIONAL VALUATIONS

We See The Market's Retracement As An Opportunity To Buy









4.0 FOREIGN FUND FLOWS

Foreign Funds Net Buy Philippines, Malaysia, Korea & India since end-June

Exhibit 9: Selected ASEAN Equity Markets (Net USD mil)

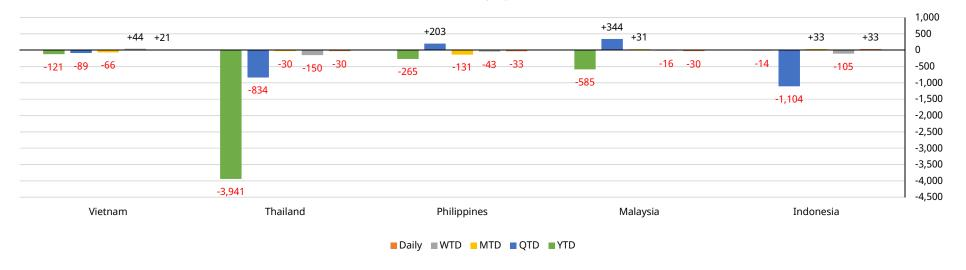
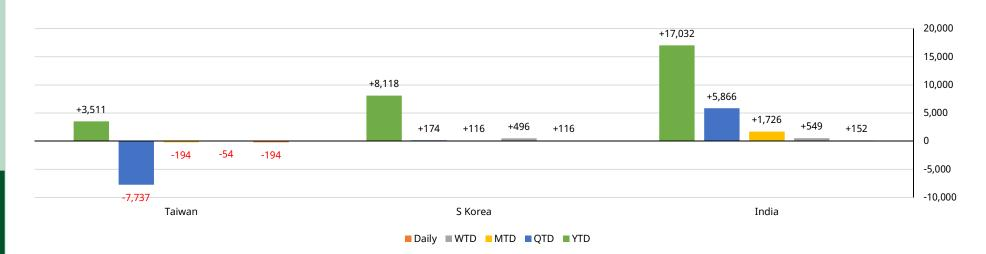


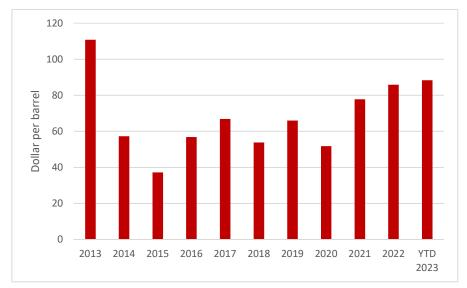
Exhibit 10: Selected North and West Asian Markets (Net USD mil)



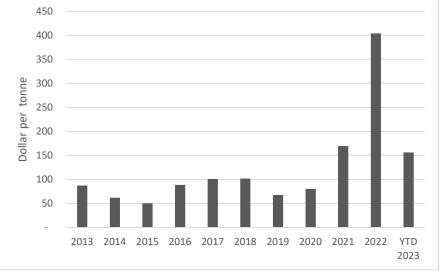
5.0 Energy Annual Prices

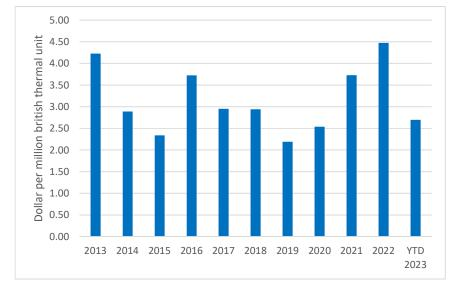
Energy Prices Weakened But Oil Remained Elevated Due To Tight Supply

Average Annual Brent Oil Prices



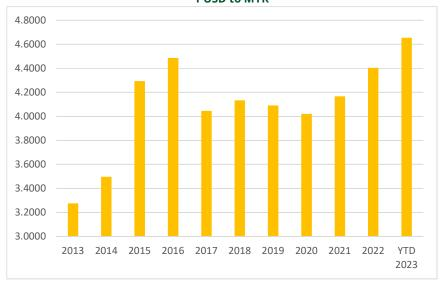
Average Annual Coal Prices





Average Annual Natural Gas Prices

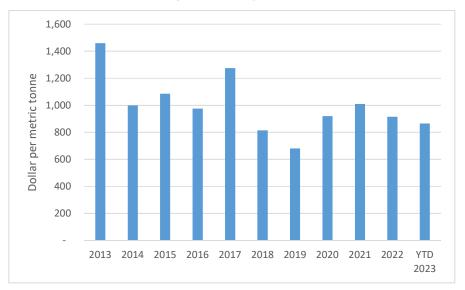
1 USD to MYR



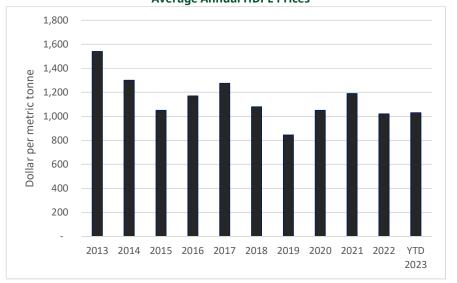
5.1 Petrochemical Annual Prices

Prices Decline on Weak China Demand

Average Annual Ethylene Prices

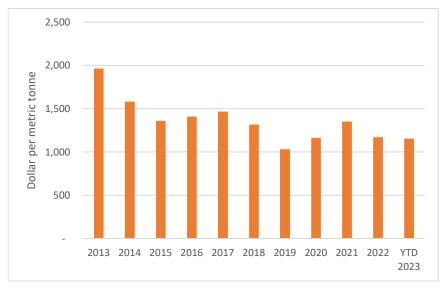


Average Annual HDPE Prices



Source: Bloomberg

Average Annual Polyethylene Prices



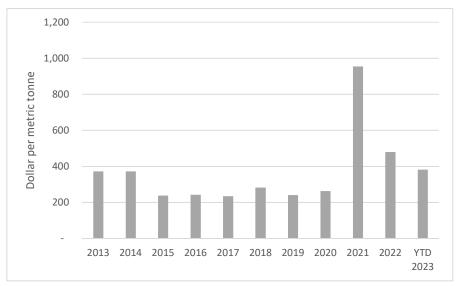
Average Annual LLDPE Prices



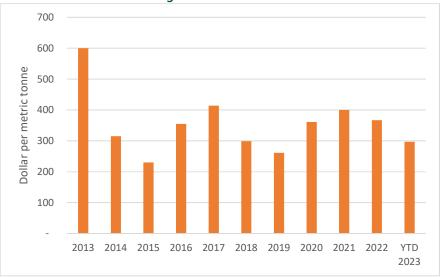
5.2 Fertiliser Annual Prices

Ammonia & Urea Prices Trended Lower, Tracking Natural Gas Prices



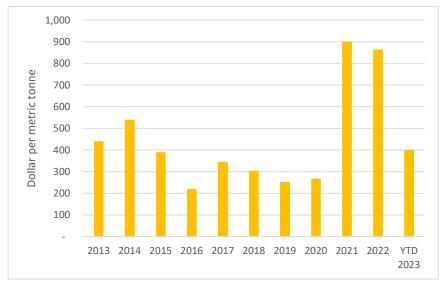


Average Annual Methanol Prices

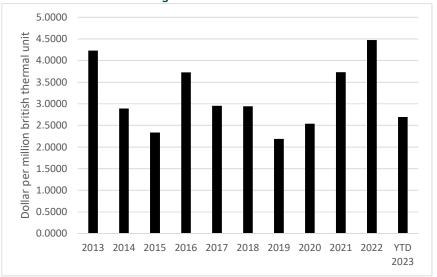


Source: Bloomberg

Average Annual Ammonia Prices



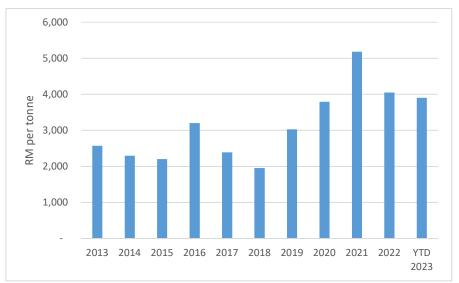
Average Annual Natural Gas Prices



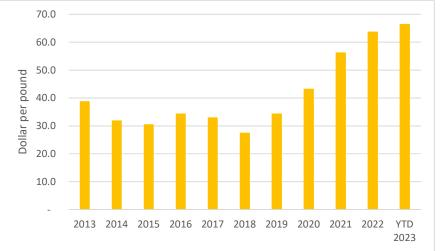
5.3 Agricultural Annual Prices

Palm Oil Prices Supported By Resilient Demand And Potential Lower Supply

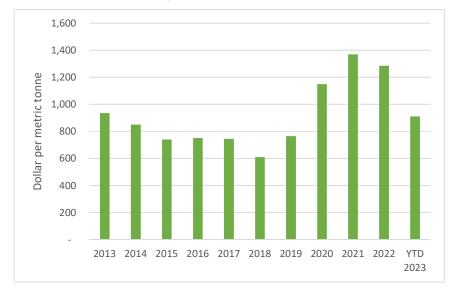




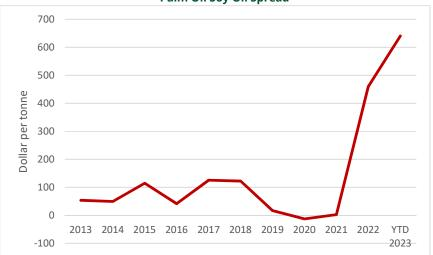
Average Annual Soy Bean Oil Price



Average Annual Sunflower Oil Prices



Palm Oil Soy Oil Spread



11

DISCLAIMER

This document is prepared for general circulation and for information purposes only and under no circumstances should it be considered or intended as an offer to sell or a solicitation of an offer to buy the securities referred to herein. Investors should note that values of such securities, if any, may fluctuate and that each security's price or value may rise or fall. Opinions or recommendations contained herein are in form of technical ratings and fundamental ratings. Fundamental ratings include various financial data from the income statement, balance sheet, and cash flow statement items such as sales, profit, all important ratios, cash flows, working capital, cash conversion cycle and etc. over the past quarters and years. Technical ratings may differ from fundamental ratings as technical valuations apply different methodologies and are purely based on price and volume-related information extracted from the relevant jurisdiction's stock exchange in the equity analysis. Accordingly, investors' returns may be less than the original sum invested. Past performance is not indicative of future performance. This document is not intended to provide personal investment advice and does not take into account the specific investment objectives, the financial situation and the particular needs of persons who may receive or read this document. Investors should therefore seek financial, legal and other advice regarding the appropriateness of investing in any securities or the investment strategies discussed or recommended in this document. The information contained herein has been obtained from sources believed to be reliable but such sources have not been independently verified by Astute Fund Management Berhad ("AFMB") (formerly known as Apex Investment Services Berhad) and consequently no representation is made as to the accuracy or completeness of this document by AFMB and it should not be relied upon as such. Accordingly, AFMB and its officers, directors, associates, connected parties and/or employees (collectively, "Representatives") shall not be liable for any direct, indirect or consequential losses or damages that may arise from the use or reliance of this document. Any information, opinions or recommendations contained herein are subject to change at any time, without prior notice. This document may contain forward-looking statements which are often but not always identified by the use of words such as " anticipate", "believe", "estimate", intend", "plan", " expect", "forecast", "predict" and "project" and statements that an event or result "may", "will", "can", "should", "could " or "might" occur or be achieved and other similar expressions. Such forward-looking statements are based on assumptions made and information currently available to us and are subject to certain risks and uncertainties that could cause the actual results to differ materially from those expressed in any forward-looking statements. Readers are cautioned not to place undue relevance on these forward looking statements. AFMB expressly disclaims any obligation to update or revise any such forward-looking statements to reflect new information, events or circumstances after the date of this publication or to reflect the occurrence of unanticipated events. AFMB and its officers, directors and employees, including persons involved in the preparation or issuance of this document, may, to the extent permitted by law, from time to time participate or invest in financing transactions with the issuer(s) of the securities mentioned in this document, perform services for or solicit business from such issuers, and/or have a position or holding, or other material interest or effect transactions, in such securities or options thereon, or other investments related thereto. In addition, it may make markets in the securities mentioned in the material presented in this document. One or more directors, officers and/or employees of AFMB may be a director of the issuers of the securities mentioned in this document to the extent permitted by law. This document is prepared for the use of AFMB clients, consultants or Representatives and may not be reproduced, altered in any way, transmitted to, copied or distributed to any other party in whole or in part in any form or manner without the prior express written consent of AFMB. AFMB and its Representatives accepts no liability whatsoever for the actions of third parties in this respect. This document is not directed to or intended for distribution to or use by any person or entity who is a citizen or resident of or located in any locality, state, country or other jurisdiction where such distribution, publication, availability or use would be contrary to law or regulation. This document is for distribution only under such circumstances as may be permitted by applicable law. The securities described herein may not be eligible for sale in all jurisdictions or to certain categories of investors. Without prejudice to the foregoing, the reader is to note that additional disclaimers, warnings or qualifications may apply based on geographical location of the person or entity receiving this document.

This document has not been reviewed by the Securities Commission Malaysia ("SC"), Federation of Investment Managers Malaysia ("FIMM") and Employees Provident Fund ("EPF"). The SC, FIMM and EPF are not liable for this document and are not in any way associated with this document. The SC, FIMM and EPF are not responsible for the contents herein and do not make any representation on the accuracy or completeness of this document, either in whole or in part.

Data, charts and news sources are derived from Bloomberg. Portfolio Managers' Views are from Astute Fund Management Berhad.